## RadiantPEX

Cross-Linked Polyethylene Tubing w/EVOH Barrier



### The professional's choice

for hydronic radiant heating, snow melting systems and distribution piping.



888-470-2757

# RadiantPex

Cross-Linked Polyethylene Tubing w/EVOH Barrier

**Commercial Heating** 

**Commercial Snow Melting** 

**Residential Heating** 





## RadiantPex+

All 3/8" through 1" Watts RadiantPEX+ has a protective outer layer. This outer layer adds several benefits:

- · Easier to pull through joists
- Reduces expansion noise in walls and floors
- Protects the oxygen barrier from job-site abuse
- · Protects the oxygen barrier against moisture
- Improved flexibility

#### All of our barrier PEX offers these benefits over traditional piping systems:

- Extremely flexible
- Light and easy to transport and store
- Maintenance free
- Corrosion resistant
- Connection systems that are fast and reliable

#### **Commercial Approvals:**

- Conforms to UL 263 (fire test of building and construction materials)
- Conforms to ASTM E-84





### Silane Cross-linking is Better

Available at: 888-470-2757
PEXHEAT COM

We use the Silane cross-linking process in manufacturing our PEX. Our superior silane technology enables higher burst strengths and higher antioxidant protection than other PEX manufacturing methods. Silane manufacturing methods.

manufacturing methods. Silane manufacturing is the most widely used process to manufacture PEX, and has been proven world-wide for over 30 years.

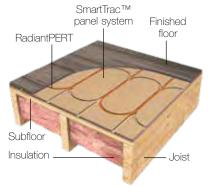
RadiantPEX+ is available in a wide range of sizes, coils, and stick configurations.

Outer Layer

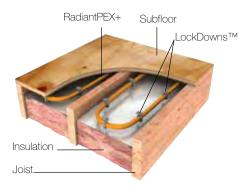
**EVOH Adhesive PEX** 

## Where to use RadiantPex+

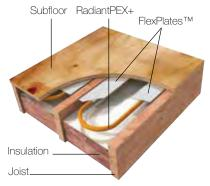
RadiantPex+ can be used in a wide range of applications, from UnderFloor with heat transfer plates to slabs. Use RadiantPEX+ for snowmelt systems in concrete or under brick pavers.



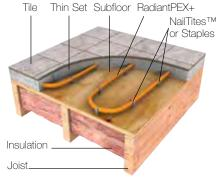
Install RadiantPex+ in "dry-panel systems" using Watts Radiant's SmartTrac™ panels. It works great for walls and ceilings, too.



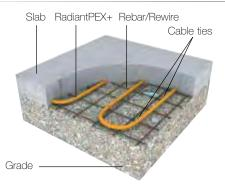
Install RadiantPEX+ for underfloor floor warming using Watts Radiant's LockDown™ fasteners.



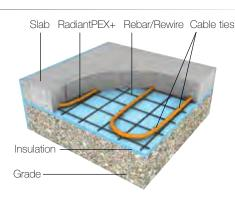
Install RadiantPEX+ for underfloor radiant systems using Watts Radiant heat transfer plates.



Install RadiantPEX+ in thin-slab systems using Watts Radiant's SnapClips, RailWays™, or staples.




Install RadiantPEX+ in concrete slab and brick paver applications for snow melting.



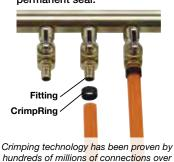
Install RadiantPEX+ in slab systems for radiant floor heating applications.

## Unlike some pex connection systems, our <u>three choices</u> for RadiantPEX+connections can be quickly made and immediately pressure tested.

CinchClamps™ unique stainless steel design allows for easier connections in tight, hard-to-reach spaces.




CrimpRings™ are precisionformed, ductile copper connectors. When crimped to brass crimp fittings, these connectors form a permanent seal.



the last three decades.

**T-20 Compression** fittings do not require any special tools. A simple crescent wrench is all that is needed.





The PEX CinchTool will cinch all sizes of stainless steel CinchClamps and makes connections in tight spaces a "cinch".



Crimp tools are available for 3/8" through 1-1/2" PEX.

#### **Manifolds**



Stainless steel manifolds 1 and 1.5" diameter



Tubular copper manifolds from 1" to 6" diameter.



CustomCut<sup>™</sup> copper manifolds from 1" to 2" diameter.

#### Codes, Listings and Standards

- RadiantPEX and RadiantPEX+ are manufactured to American Standard Testing Methods (ASTM F-876 and F-877) and to SDR9 dimensions. These standards include requirements and testing methods for materials, workmanship, dimensions, environmental stress cracking, sustained hydrostatic pressure strength, bend strength, and degree of cross-linking. RadiantPEX and RadiantPEX+ meet or exceed these standards.
- RadiantPEX and RadiantPEX+ are tested and listed by the National Sanitation Foundation to NSF-14 (rfh) and NSF P171 (chlorine resistance).
- RadiantPEX and RadiantPEX+ conform to ASTM E-84 (Standard Test Method for Surface Burning Characteristics of Building Materials) and UL 263 (Fire Tests of Building Construction and Materials).
- RadiantPEX and RadiantPEX+ are listed by the International Code Council Evaluation Service (ICC) to Report #ESR-1155, and PMG-1008 which give compliance to IPC, IMC, UMC, and UPC.

Description	Model #*	Nominal I.D. (inches)	Nominal O.D. (inches)	Standard Length(s) (feet)**	Bend Radius (inches)
3/8" RadiantPEX+	PB032061-XXX	0.35	1/2	600	4
1/2" RadiantPEX+	PB032081-XXX	0.475	5/8	100 / 300 / 500 / 600 / 1,000	5
5/8" RadiantPEX+	PB032101-XXX	0.574	3/4	300 / 500 / 600 / 1,200	6
3/4" RadiantPEX+	PB032121-XXX	0.671	7/8	20 / 100 / 300 / 500 / 600 / 1,000 / 1,200	7
1" RadiantPEX+	PB032161-XXX	0.863	1-1/8	20 / 100 / 300 / 600	9
1-1/4" RadiantPEX§	PB032181-XXX	1.054	1-3/8	20 / 100 / 300	11
1-1/2" RadiantPEX§	PB032201-XXX	1.244	1-5/8	20 / 100 / 300	13
2" RadiantPEX§	PB032221-XXX	1.653	2-1/8	20 / 300	17

- \* XXX denotes the stick or coil length required.
- \*\* Stick lengths (20') come in bundles of 25 for 3/4" RadiantPEX+ and 5 for other sizes. §1-1/4" and larger sizes are 3-layer RadiantPEX, not RadiantPEX+.
- All RadiantPEX and RadiantPEX+ pipe is certified to CSA Standard B137.5.

















**USA:** T: (978) 689-6066 • F: (978) 975-8350 • Watts.com **Canada:** T: (905) 332-4090 • F: (905) 332-7068 • Watts.ca

**Latin America:** T: (52) 81-1001-8600 • F: (52) 81-8000-7091 • Watts.com